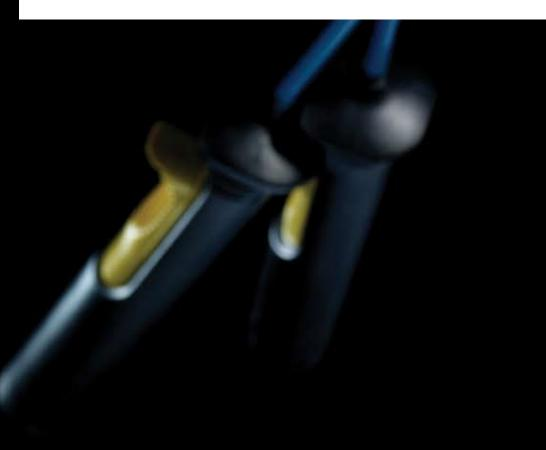
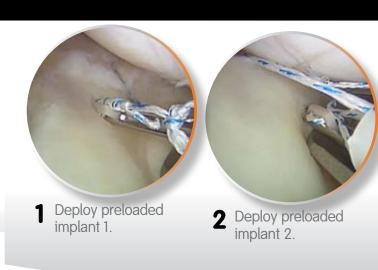






All-inside meniscal repairs have never been stronger or easier. Now with an easier-sliding knot and ULTRABRAID° suture.





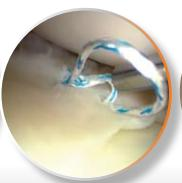
THE TECHNIQUE

The ULTRA FAST-FIX° Meniscal Repair System is a unique allinside implant system, offering the fixation strength of an open-vertical mattress stitch without the invasive surgical procedure normally required for suture-based repairs.

When the original FAST-FIX° Meniscal Repair System was introduced in 2001, it set the benchmark for minimally-invasive, all-inside repairs. Thanks to its preloaded implants, pre-tied sliding knot, and innovative pusher/cutter device, this innovative system lets you deploy two implants vertically or horizontally on either side of the meniscus, tighten the suture and trim the excess.

Building on its proven clinical success, the all-new ULTRA FAST-FIX system adds easier knot sliding and stronger suture. The result is a faster, more secure meniscal repair system that will help maximize the chances of a successful meniscus tear recovery.





3 Slide the pre-tied knot, tighten the suture, and trim the excess.



Use the reverse-curved needle to repair tears on the inferior surface (tibial side).



Completed repair with vertical and horizontal mattress stitches.

The only product of its kind.

Fast and easy

Unlike conventional suture-based repair systems, the ULTRA FAST-FIX system is an implant system with a pre-tied, selfsliding knot that eliminates the need for intra-articular knot tying.

Strong and clinically proven

Provides a strong, reproducible and reliable meniscal repair with biomechanical properties equal to that of the open, vertical mattress stitch suture technique.

Contains no hard device heads

Minimizes trauma to articular cartilage

Easy knot sliding with PLLA absorbable **ULTRABRAID**° suture

Offers advantages over traditional polyester suture, including higher knotbreaking strength, increased lubricity and a stronger resistance to fraying.

PEEK-OPTIMA® high strength non-absorbable. polymer implants

PEEK-OPTIMA polymer lends confidence that the implant will resist breakage when used with high-strength ULTRABRAID suture.

implants

Bioabsorbable version of ULTRA FAST-FIX.

Curved and reversecurved needles

Curved needles promote safer and easier access to a multitude of tear sites. The reverse-curved needle is designed for repairing tears on the inferior surface. Because the needle's point is on the opposite side of the curve, it can safely enter the inferior area without skiving the meniscus or the tibial plateau.

A Stronger and Stiffer Repair than Competitive Devices



After 1000 cycles between 5N and 20N. All values are means +/- standard errors Bovine meniscus model



An evaluation of the mechanical properties of the ULTRA FAST-FIX Meniscal Repair System showed a significant increase in ultimate strength and stiffness, and a decrease in elongation compared to ETHIBOND®. RAPIDLOC® and the conventional, clinically successful FAST-FIX device². This in vitro mechanical evaluation of meniscal repair devices employed cyclic and load-to-failure mechanical tests on a repaired bovine meniscus



- 1. Zantop T, Eggers A, Musahl V, Weimann A, Petersen W. Cyclic testing of flexible all-inside meniscus suture anchors. AM J Sports Med. 2005; 33:1-7.
- 2. Data on file at Smith & Nephew





Meniscal depth probe

Measures the depth of penetration required for the ULTRA FAST-FIX° needle.



Trimmable depth penetration limiter

Controls the depth of needle penetration, enhancing safety in patients and allowing predictable meniscocapsular placement, while avoiding neurovascular structure injury.¹



These angled, diamond rasps are designed specifically to freshen the edge of the meniscal tear surfaces prior to repair, to induce a bleeding response. delivery needle into the joint safely; aids in steering to the desired position; can be used to reduce the tear; and minimizes needle skiving. For inferior surface repairs, the cannula can be used to lift the meniscus, providing greater accessibility to the tear.



Knot pusher/ cutter

This innovative device combines two instruments in one, allowing you to advance the knot to achieve the desired tension and trim the excess suture. The cutter is designed especially to cut ULTRABRAID°.

Ordering Information

72201491 ULTRA FAST-FIX. Curved 014549 45 degree Diamond Rasp, reusable 72201492 ULTRA FAST-FIX. Reverse Curved 014550 90 degree Diamond Rasp, reusable 7210450 Suture Funnel, sterile, box of 10 72201494 ULTRA FAST-FIX AB, Curved 7209950 Suture Threaders, sterile, box of 10 72201495 ULTRA FAST-FIX AB. Reverse Curved 011703 Sterilization Tray 72201537 Knot Pusher/Suture Cutter Contact your sales representative about information regarding the 7210977 Slotted Cannula, reusable

Contact your sales representative about information regarding the ULTRA FAST-FIX Technique Guide

1. Coen, Caborn, Urban et. al., Arthroscopy 1998

Endoscopy Smith & Nephew, Inc. Andover, MA 01810 USA

015186

www.smith-nephew.com T +1 978 749 1000

Meniscal Depth Probe, reusable

US Customer Service: +1 800 343 5717 International Customer Service: +1 978 749 1140 °Trademarks of Smith & Nephew.
Certain marks Registered US Patent and Trademark Office.
All other trademarks acknowledged.
©2007 Smith & Nephew. All rights reserved.
Printed in USA. 12/07 10600353 Rev. A